Journal of Engineering and Technology

ISSN 2180-3811

SSN 2289-814X

https://jet.utem.edu.my/jet/index

# DEVELOPMENT OF AN IOT-BASED HAND GESTURE MONITORING SYSTEM FOR DISABLED PERSON USING FLEX SENSOR

N. I. Ismail<sup>1</sup>, Z. M. Noh<sup>\*1</sup>, and N. M. Yatim<sup>1</sup> <sup>1</sup> Fakulti Teknologi dan Kejuruteraan Elektronik dan Komputer, Universiti Teknikal Malaysia Melaka, Hang Tuah Jaya, 76100 Durian Tunggal, Melaka, Malaysia. \* corresponding: zarina.noh@utem.edu.my

#### Article history:

Received Date: 3 July 2023 Revised Date: 15 September 2023 Accepted Date: 17 November 2023

Keywords: Flex Sensor, Hand Gesture, Monitoring System **Abstract**— The Internet of Things (IoT) has revolutionized various healthcare technologies, enabling innovative solutions for monitoring, and assisting disabled people. In this paper, a method for utilizing IoT and flex sensors to develop a hand gesture monitoring system for disabled persons who cannot communicate verbally will be presented. By adapting wearable technology on glove, the system captures hand gestures to facilitate communication and enhance caretaker monitoring. The IoTbased platform used is Blynk, which was connected via the ESP8266 Wi-Fi module through the Arduino Uno board with flex sensors fixed on the glove. The flex sensors

This is an open-access journal that the content is freely available without charge to the user or corresponding institution licensed under a Creative Commons Attribution-NonCommercial-NoDerivatives 4.0 International (CC BY-NC-ND 4.0).

measured the resistance value produced when the sensors were bent according to hand gestures, to trigger the alarm on Arduino Uno and notifications in the Blynk apps. These notifications provide real-time updates of the disabled person's hand gestures. Consequently, caretakers can remotely monitor the disabled person needs without requiring constant presence around the disabled person.

#### I. Introduction

The COVID-19 has been a worldwide pandemic since 2019 where severe conditions are likely to strike older more person and those with underlying medical disorders [1]. On top of that, about 80% of adults aged over 60 years suffered chronic disease at least one, while 77% usually have at least two as mentioned in [2]. With the illnesses and mobility issues faced by patients, special care needs to be given to these disabled persons, by the caretakers [3]. Hence, close monitoring of the disabled person's needs and condition is vital to prevent unwanted consequences.

Regardless of mobility issues faced by disabled person, hand

gesture (or specifically finger's movement) usually is the minimal movement that can be done by patients. The gestures can be detected by flex sensors depending on the resistance produced when they were bent according the fingers' to movement [4-6]. The flex sensor can be attached to a glove to be worn by users to detect the hand movement.

As such, this paper shares one options of the in the development of a monitoring system for the disabled person that provides notification based on the disabled person hand gestures through the glove worn by the user (disabled person). The system will send alert notifications to the caretakers' mobile phone using Blynk

application as the IoT-based platform once a unique hand gesture was detected. This reduces the need for caretakers to be physically present around the disabled person and allows remote plus close monitoring of the person that wears the glove.

# **II. Background Study**

# A. Health Monitoring System and Internet of Things (IoT)

Health monitoring systems that can collect, transfer, and evaluate patient condition remotely play a significant role in enhancing patient care and reducing hospitalization costs. It provides patients; including the elderly, disabled individuals, and chronic patients, with the opportunity to stay at home while being closely monitored [7].

With the utilization of IoT, it enables remote access to health data and can be used to monitor patients in real-time. It provides medical practitioners with a comprehensive view of а patient's medical history, allowing for safer and more effective health monitoring processes. In general, an IoTbased monitoring system simplifies utilization of complicated medical equipment at a low cost while the patient is at home [8-9].

# **B.** Flex Sensor Application

Flex sensor acts as a variable sensor in which whenever it is bends, the resistance will vary [9-10]. One of the flex sensor applications is to give specific commands from the patient's specific finger gestures based on the work done in [5]. As shown in Figure 1, different hand gestures produced different commands in the system such as "Control the Bed" or "Decrease which Bed Height" was displayed on the LCD as the output of the system [5].

Other application of flex sensor is as a smart glove for the deaf and hard of hearing people that encounters the communication barrier of the sign language users [11]. The flex sensor on the glove triggers the relevant command, sent through the LoRa transmitter, and converted into the audio outputs by the Raspberry Pi as given in Figure 2 [11].

Other research has also shown the potential use of flex sensors attached on the glove for hand gesture recognition system [12]. In some of the system, variety of sensors such as accelerometer and gyroscope were employed to detect the angular movement of hand for the translation [12-14]. Even with the combination with other sensors, flex sensors still act as the basis of the input signal for detecting the change in hand movement in those system. With that, it shows the reliability of flex sensors in detecting the change in hand gestures.




Figure 1: Flex Sensor with Specific Commands [5]




Figure 2: Smart Glove for Deaf Person [11]

Based on those available works, this paper adapts the promising use of flex sensors in detecting the change of hand movement specifically to be converted as personalized intention of the user. The difference of the work done in this paper and other research is that it demonstrates the possibility of using hand gesture as a mean for disabled people (especially those with mobility issues or elders) to convey their message to their caretakers remotely by including the use of Internet-of-Things (IoT) in the system. The development of this promising system will be discussed in the following section.

#### **III. System Development**

The block diagram of the system in this paper is shown in Figure 3. The microcontroller used in this system is the Arduino Uno. A buzzer is incorporated to serve as an alarm to alert the caretaker. Several LEDs are used in this system where a red LED as an indicator when no hand gesture is detected by the flex sensor, while five green LEDs as indicators when a gesture is detected by each flex sensor attached to each finger on the glove. Lastly, an ESP8266 Wi-Fi module is utilized to enable the system connection to the Blynk apps on mobile phone.

The flex sensor was connected to the analog pin of the Arduino Uno board by adapting the circuit connection shown in Figure 4. By equation (1), the resistance of flex sensor  $R_{flex}$ , when it was bent at certain degree will be derived as the threshold value to trigger the alert in the monitoring system.

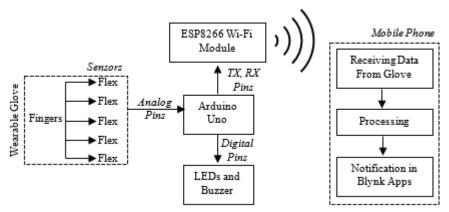


Figure 3: Block Diagram of the IoT-based Hand Gesture Monitoring System

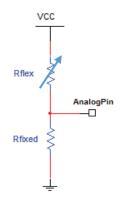


Figure 4: Flex Sensor (*Rflex*) Connection to the Arduino Uno board (*AnalogPin*) with VCC = 5V and Rfixed =  $47k\Omega$ 

$$R_{flex} = R_{fixed} \left( \frac{Vcc}{V_{Rfixed}} - 1 \right) \qquad (1)$$

where:

 $R_{flex}$  = Resistance of flex sensor R<sub>fixed</sub> = 47 k $\Omega$ V<sub>cc</sub> = 5V

In this system, the threshold value was fixed based on the

average resistance value for all flex sensors when it was independently bent at  $0^0$ ,  $30^0$ ,  $45^0$ ,  $60^0$  and  $90^0$  angle. The readings were taken five times to get the average threshold resistance for this system, as recorded in Table 1. The average shown in Table 1 were the threshold value of the system.

Table 1: Average Resistance Value Recorded in  $k\Omega$  for Determination of Flex Sensor Threshold Value of the System for Each Finger

| Sensor Threshold Value of the System for Each Thigh |         |         |          |        |          |  |  |
|---|---------|---------|----------|--------|----------|--|--|
| Angle of  | FS 1    | FS 2    | FS 3     | FS 4   | FS 5     |  |  |
| Bend  | (Thumb) | (Index) | (Middle) | (Ring) | (Little) |  |  |
| 0°  | 11.85   | 15.18   | 9.90     | 16.19  | 14.45    |  |  |
| 30°   | 16.73   | 18.58   | 12.21    | 18.35  | 16.78    |  |  |
| 45°   | 20.60   | 22.18   | 14.80    | 21.75  | 18.45    |  |  |
| 60°   | 22.66   | 26.54   | 16.73    | 23.75  | 19.48    |  |  |
| 90°   | 24.20   | 32.16   | 18.99    | 27.80  | 24.06    |  |  |
| Average   | 19.21   | 22.93   | 14.53    | 21.57  | 18.65    |  |  |

\*Note: FS = Flex Sensor, Resistance value reading is in  $k\Omega$ .

As shown in Table 1, the threshold of the system for each flex sensors starting from the thumb – index – middle – ring – little fingers were 19.21 k $\Omega$ , 22.93 k $\Omega$ , 14.53 k $\Omega$ , 21.57 k $\Omega$ and 18.65 k $\Omega$  respectively. Details of the flex sensor connectivity and its resistance value derivation can be referred to the work in [15]. The flex sensors must be characterized individually for each finger on the glove before it can be utilized in the system to ensure a proper connection because each flex sensor has different default resistance value.

The complete hardware developed for the IoT-based hand gesture monitoring system is shown in Figure 5, where a power bank is used as the power source for ease of system mobility. The system was tested, and the result of the demonstration are shown in Tables 2 and 3 in the next section.



Figure 5: Developed Hardware of the IoT-based Hand Gesture Monitoring System

# IV. System Demonstration and Discussion

As shown in Table 2, the demonstration involved the system operation when a single finger was bent. For example, when the thumb is bent and reached its threshold value, the buzzer and green LED corresponding to the flex sensor of the thumb will turn on. Simultaneously, the Blynk apps will turn on the green LED virtually, along with a gauge showing the corresponding Analog-to-Digital Converter (ADC) value of the flex sensor. A notification pop-up window will also be displayed on the Blynk apps to notify the caretaker.

| Finger | Front | Side View | Prototype | Blynk Apps Display   |  |
|--------|-------|-----------|-----------|--|--|
| Bent*  | View  | Side view | Output    |  |  |
| 1      |       |           |           | د ها ده الله.<br>۵۰۰ یکی TOI →                                     |  |
| 2      | W/P   | 4         |           | UED 1<br>ON<br>UED 2<br>OFF<br>J                                   |  |
| 3      |       | 7         |           | ADX<br>Finger1Alert<br>To est<br>To est<br>OK<br>C 1903<br>ADC_ONI |  |
| 4      |       | 2         |           | 0<br>• • • • • • • • • • • • • • • • • • •                         |  |
| 5      | NA    | 2         |           | *Sample display when<br>finger 1 was bent*                         |  |

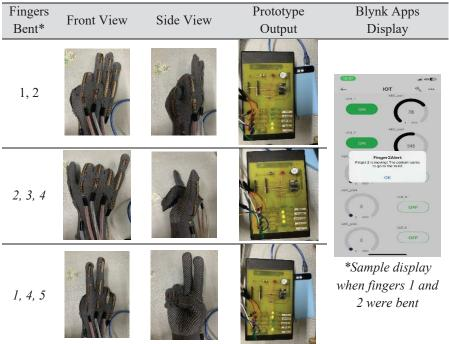
Table 2: System Demonstration when a Single Finger was bent

\*Note: 1 - Thumb, 2 - Index, 3 - Middle, 4 - Ring, 5 - Little

Although the actions triggered were the same for each finger, the system was able to differentiate it by providing a unique ADC values and corresponding notification on the Blynk apps. Overall, the system demonstrated an accurate detection and provided real-time feedback through visual, auditory, and virtual interfaces, validating its

functionality for a single finger bending.

Table 3: System Demonstration when Multiple Fingers were bent



\*Note: 1 - Thumb, 2 – Index, 3 – Middle, 4 – Ring, 5 – Little

This system also works when multiple fingers were bent simultaneously, as shown in Table 3. For example, when the thumb and index fingers are bent, two gauges will show the ADC values and two green LEDs will turn on respectively, together with the notifications pop-up window. Hence, the system can detect both single and multiple fingers bending movements.

The Blynk apps displays in Tables 2 and 3 shown appeared as such when the Blynk apps is being opened by the caretaker. If the Blynk apps was closed, the notification will be displayed on the caretakers' mobile phone lock screen as in Figure 6. The lock screen notification of the Blynk apps will ensure that the caretaker was alerted in real-time.



Figure 6: Blynk Apps Notification on Mobile Phone Lock Screen



FS1 - Flex Sensor on Thumb, FS2 - Flex Sensor on Index, FS3 - Flex Sensor on Middle, FS4 - Flex Sensor on Ring, and FS5 - Flex Sensor on Little Finger

Figure 7: Average Resistance Value of Five Users in  $k\Omega$  (Each Colour Represents Different User)

The system has been tested by five users and it works for all, even though the recorded readings for everyone are unique. The average resistance values for each finger for the five users were illustrated in Figure 7. It can be observed that the difference between the threshold value fixed for the system (given in Table 1) and the average resistance values obtained from the five users varies in the range of  $0.36 \text{ k}\Omega$  to  $2.36 \text{ k}\Omega$ . It is also worth noting that the demonstration should be done to a larger capacity of users to ensure that the system is robust.

# V. Conclusion

Based on the demonstration of the developed hardware of this system, it shows that the flex sensors were able to detect the of gestures the fingers respectively. This is because the flex sensors produced different resistance values based on the bending degree of the fingers. The system had effectively utilized Blynk apps as the IoTbased platform to send the alert notifications to the caretaker's mobile phone. Overall, the developed hardware had shown a promising application of flex sensors attached on a glove that can help detect disabled person hand gesture.

Still, there are limitations to this of system. One the limitations that is worth mentioning during the demonstration was related to the Wi-Fi connectivity of the system. As the demonstration is using a

mobile phone hotspot as the Wi-Fi router, the Blynk apps connectivity is stable not depending on the mobile phone data coverage area. Hence for future work of this system, improvement should be made to the Wi-Fi router or Internet connectivity to ensure a stable of connection the system hardware to the Blynk apps. Other than that. the demonstration of the system should be done on a larger scale of users to ensure that the system reliable, based on the is threshold value fixed for the system.

# VI. Acknowledgement

Deepest appreciation to everyone in Universiti Teknikal Malaysia Melaka (UTeM) that had involved either directly or indirectly and in support towards the completion of this system development and demonstration.

### VII. References

 A. U. M. Shah et al., "COVID-19 Outbreak in Malaysia: Actions Taken by the Malaysian Government," International Journal of Infectious Diseases, Vol. 97, pp 108–116, 2020.

- [2] N. Y. Philip, J. J. P. C. Rodrigues, H. Wang, S. J. Fong and J. Chen, "Internet of Things for In-Home Health Monitoring Systems: Current Advances, Challenges and Future Directions," IEEE Journal on Selected Areas in Communications, Vol. 39(2), pp. 300–310, Feb 2021.
- [3] L. P. Malasinghe, N. Ramzan, and K. Dahal, "Remote Patient Monitoring: A Comprehensive Study." Journal of Ambient Intelligence and Humanized Computing, Vol. 10, pp. 57–76, 2019.
- [4] D. L. Patel, H. S. Tapase, P.A. Landge, P. P. More and A. P. Bagade, "Smart Hand Gloves for Disable People", International Research Journal of Engineering and Technology (IRJET), Vol 5(4), pp. 1423–1426, 2018.
- [5] K. J. Lakshmi, A. Muneshwar, A. V. Ratnam, and P. Kodali, "Patient Assistance using Flex Sensor," in 2020 International Conference on Communication and Signal Processing (ICCSP), IEEE, Jul. 2020, pp. 00181–00185.
- [6] G. Saggio and G. Orengo, "Flex Sensor Characterization Against Shape and Curvature Changes", Sensors and Actuators A: Physical, pp. 221–231, 2018.
- [7] M. T. Mardini, Y. Iraqi, and N. Agoulmine, "A Survey of Healthcare Monitoring Systems for Chronically III Patients and Elderly," Journal of Medical Systems, Vol. 43(3), Springer

New York LLC, Mar. 01, 2019.

- [8] M. M. Khan, T. M. Alanazi, A. A. Albraikan, and F. A. Almalki, "IoT-Based Health Monitoring System Development and Analysis," Security and Communication Networks, Vol. 2022, 2022.
- [9] Akshat, Gauray. Zahid. Bhupendra, Aditi, S. Kumar, Maneesha and P. Pandey, "A Healthcare Monitoring Smart System Using Smartphone Interface". in 2018 4th International Conference on Devices, Circuits and Systems (ICDCS), pp. 228–231, 2018.
- [10] A. K. Panda, R. Chakravarty and S. Moulik, "Hand Gesture Recognition using Flex Sensor and Machine Learning", 2020 IEEE EMBS Conference on Biomedical Engineering and Sciences (IECBES), pp. 449–453, 2020.
- [11] R. S. Kumar, P. Leninpugalhanthi, S. Rathika, G. Rithika, and S. Sandhya, "Implementation of IoT Based Smart Assistance Gloves for Disabled People," in 2021 7th International Conference on Advanced Computing and Communication Systems (ICACCS 2021), IEEE, 2021, pp. 1160–1164.
- [12]P. Telluri, S. Manam, S. Somarouthu, J. M. Oli, C. Ramesh, "Low Cost Flex Powered Gesture Detection System and Its Applications", 2nd International Conference on Inventive Research Computing Applications in

(ICIRCA-2020), pp. 1128–1131, 2020.

- [13] K. S. Santosh, R. Gatti, K. K. N. Sunil, N. Nataraja, P. P. Rajendra, T. Sarala, "Glove Based Deaf-Dumb Sign Language Interpreter", 6th International Conference on Recent Trends on Electronics, Information, Communication & Technology (RTEICT), pp. 947– 950, 2021.
- [14] A. Suri, S. K. Singh, R. Sharma, P. Sharma, N. Garg and R. Upadhyaya, "Development of Sign Language using Flex

Sensors", International Conference on Smart Electronics and Communication (ICOSEC 2020), pp. 102–106, 2020.

[15] Z. M. Noh, M. S. F. Sharuddin, N. M. Yatim, W. H. M. Saad, M. N. S. Zainudin, and N. H. A. Aziz, "Flex Sensor Characterization for its Interfacing Circuit Configuration to a Microcontroller Board", in  $4^{\text{th}}$ International Conference on Telecommunication, Electronic Computer and Engineering (ICTEC'22), Melaka, 2022.